

Applying to Graduate School

By: Moira Sweeder

Outline

- Why consider grad school
- Identify interests
- Research
- Planning
 - Resume building
 - Dates & Deadlines
 - Documents & Tests
- Reach out
- Apply
- Timeline



Why should you consider graduate school?

- What are your career goals?
- Future earning potential
 - Individuals with a masters made 15% more in 2019 (on a weekly basis)





Identify Interests: Informational interviews



Informational interview: Discussion with a professional about their career path. Gain insight from experience of others.

 Informational interviews are recommended for determining your career path. You will be able to make an informed grad school choice if you are pursuing a program that will help you get a job you desire in the future.

Identify 3 Interests & Research

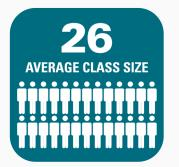
- After completing informational interviews, identify your top 3 career choices.
- What degree & skills do you need to pursue this career?

• What graduate program did your interviewee go through?



Research continued:

- Research programs available
 - Sort by location, class size, retention rate, cost (in state tuition vs out of state)
 - Reach out to program director with any questions







Planning Process



- Write down deadlines & requirements
 - Submit early for scholarship/funding consideration
 - January is typical deadline
- Set up a calendar dedicated to grad school preparation
- Consider your resume, do you stand out? (ie. volunteer, internship, etc.)
 o It's never too late to get involved!

Planning continued


Make a checklist of all required documents:

- GRE (or other tests)
 - Need time to prepare, take exam, and wait for results!
 - Build a study schedule
- Personal statement
 - Review with tutoring center
- Resume
 - Review with career center



Planning continued

- Letters of recommendation
 - Participate in class
 - Attend office hours
- Transcript
 - Official transcript can take a few days to process
- Program requirements
 - Some programs require undergrad classes




Office Hours

STUDENT

Reach out

- Reach out to admissions staff
- Attend open houses (virtual or in person)
 - Virtual open house advantages
 - Look professional
- Reach out to professors
 - They may have funds to give out for student researchers
- Recommenders
 - Request letter (closer to app deadline)
 - Send them resume





Apply!

- Scholarship applications
- Early deadline
- Spring vs fall semester entry



Ideal Timeline

How early should I start preparing for applying to graduate school?

Fall 1 year prior Fall 2 years prior Summer break Spring 2 years prior (senior year) (junior year) (junior year) Beginning of break Start building Informational Finish essays & retake (June) take the GRE interviews resume GRE if needed (Sept.-Nov.) Retake over the Brainstorm **GRE** registration summer as necessary careers Reach out to GRE prep recommenders (Oct.-Narrow down school early nov.) choices Create interest list of programs & schools Submit application Begin essays (December)

Timeline continued

Applying early has advantages... but if you aren't ready take a gap year or two!

- Gain real life experience
 - Improves your resume
 - Possible letter of recommendation
 - Allows a "test run" of desired career or field

Good luck!